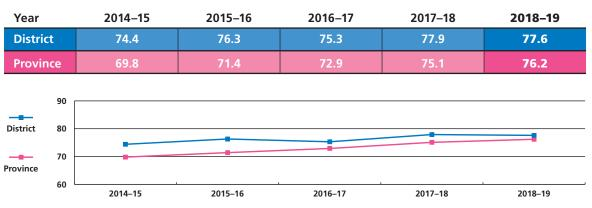


District Achievement Results 2018–19 SOCIAL STUDIES

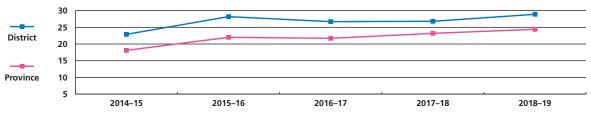
SOCIAL STUDIES – GRADE 6



Grade 6 Social Studies – percentage of students meeting acceptable standard

Grade 6 Social Studies – percentage of students meeting standard of excellence

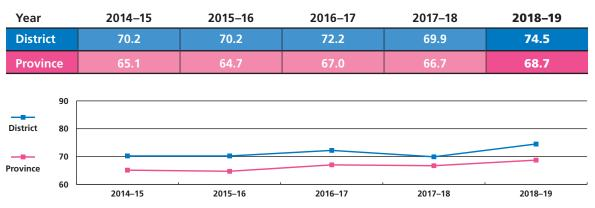
Year	2014–15	2015–16	2016–17	2017–18	2018–19
District	22.9	28.2	26.7	26.8	28.9
Province	18.1	22.0	21.7	23.2	24.4
		•	•	•	<u>.</u>



Note: Students writing core achievement tests in French are included in data.

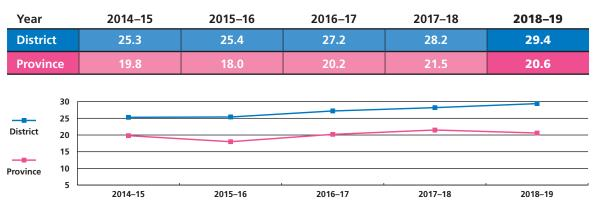
* Cohort Reporting takes into account all students registered at each grade level, not just students who wrote the tests.

SOCIAL STUDIES – GRADE 9



Grade 9 Social Studies – percentage of students meeting acceptable standard

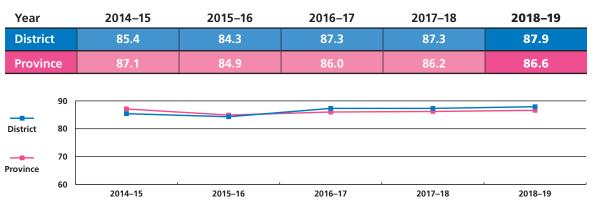
Grade 9 Social Studies – percentage of students meeting standard of excellence



Note: Students writing core achievement tests in French are included in data.

* Cohort Reporting takes into account all students registered at each grade level, not just students who wrote the tests.

SOCIAL STUDIES 30-1



Social Studies 30-1 – percentage of students meeting acceptable standard

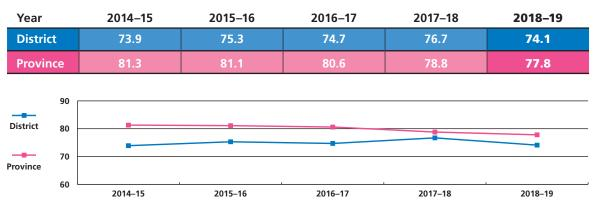
Social Studies 30-1 - percentage of students meeting standard of excellence

			•	•		
Year		2014–15	2015–16	2016–17	2017–18	2018–19
District Province		15.6 16.2	15.2 14.3	17.2 14.8	18.0 17.7	19.4 17.0
	30					
-	25					
istrict	20			_		
-	15					
ovince	10					
	5					
		2014–15	2015–16	2016–17	2017–18	2018–19

Note: Students writing core achievement tests in French are included in data.

* Cohort Reporting takes into account all students registered at each grade level, not just students who wrote the tests.

SOCIAL STUDIES 30-2



Social Studies 30-2 – percentage of students meeting acceptable standard

Social Studies 30-2 – percentage of students meeting standard of excellence

2015-16

Year		2014–15	2015–16	2016–17	2017–18	2018–19
District		7.1	8.6	7.1	9.2	8.9
Provir	nce	12.5	13.1	12.6	12.2	12.2
	30					
District	25 20					
_	15					

2016-17

2017-18

2018–19

Note: Students writing core achievement tests in French are included in data.

* Cohort Reporting takes into account all students registered at each grade level, not just students who wrote the tests.

Province

10 5

2014–15